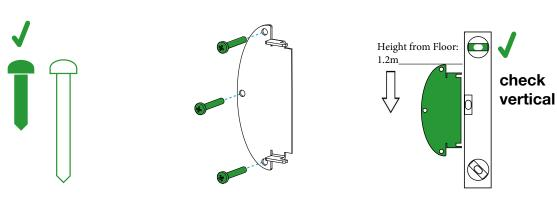
V30 PLUS: WALL MOUNTING GUIDE



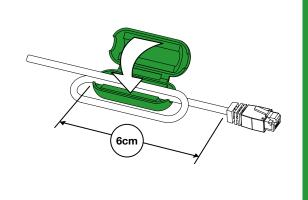
STEP

STEP 3

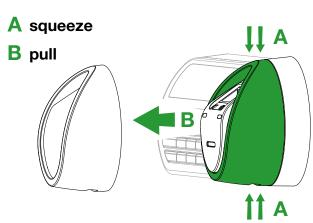
TEP 5

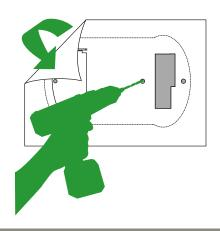


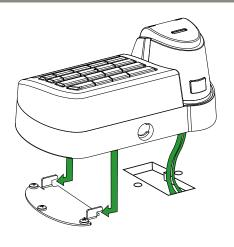


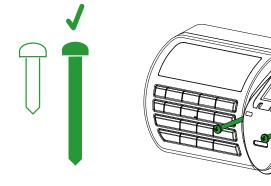


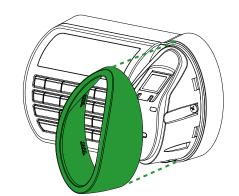






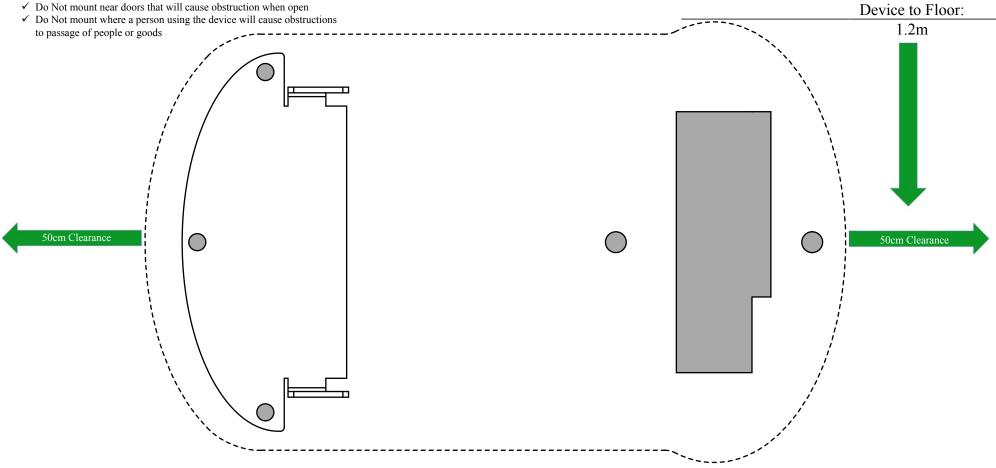






Please Note:

- ✓ Allow 50cm clearance on all sides of the device
- ✓ Ensure vertical space beneath the mounted device and the floor is clear
- ✓ Do Not mount under Air Conditioners
- ✓ Do Not mount near doors that will cause obstruction when open



Your assistance is greatly appreciated. Please do not hesitate to call PeopleKey Support if you wish to discuss any aspect of the physical installation of the device

> www.peoplekey.com Local phone: 1800 015 458 International phone: +61299607200

Height from Top of